

Analysis Material for 1Q, FY ending March 2022

Takamatsu Construction Group Co.,Ltd.

Securities Code: 1762

August 5, 2021

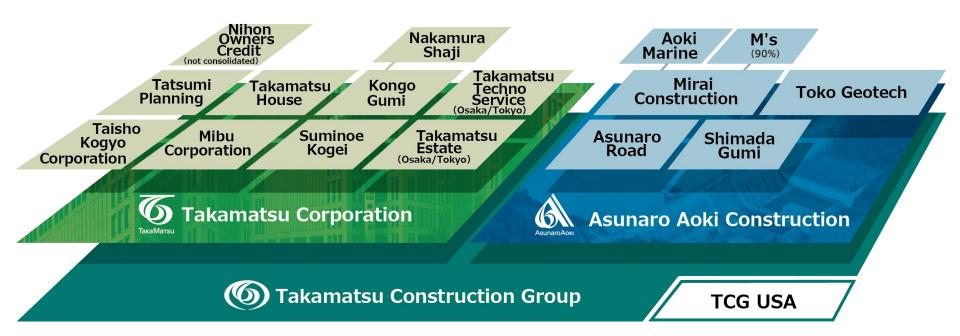
Table of contents

1.	Financial results for 1Q, FY ending March 2022 · · · · ·	2
2.	Earnings Forecast & Dividend Forecast for FY ending March 2022 · · · · · · · · · · · · · · · · ·	11
3.	Indicators · · · · · · · · · · · · · · · · · · ·	14
4.	Topics · · · · · · · · · · · · · · · · · · ·	17

Financial results for 1Q, FY ending March 2022

Group formation

- ◆ The Takamatsu Construction Group is composed of Takamatsu Construction Group Co., Ltd., a pure holding company, and Takamatsu Corporation Co., Ltd. and 11 subsidiary companies, Asunaro Aoki Construction Co., Ltd. and 6 subsidiary companies, and TCG USA, Inc., an overseas subsidiary, for a total of 21 companies on a consolidated basis.
- ◆ On February 26, 2021, Taisho Kogyo Corporation became a member of TCG Group. On March 31, 2021, all shares of Niigata Mirai Construction were transferred to HONMAROAD Corporation. On April 1, 2021, Niigata Mirai Construction became a wholly owned subsidiary of HONMAROAD Corporation.



^{*} Shareholding ratio is 100% for all companies except M's.

Situation of Corporate Group (Consolidated)

	Civil Engineering	Architecture	Real Estate	Main sales areas
		Takamatsu	Corporation	Tokyo • Nagoya • Osaka
		Takamatsu Techno Service (Osaka)		Osaka
크 는		Takamatsu Techno Service (Tokyo)		Tokyo
Takamatsu			Takamatsu Estate (Osaka)	Osaka
nst			Takamatsu Estate (Tokyo)	Tokyo
		Suminoe Kogei		Japan(nationwide)
DO C		Kongo Gumi		Tokyo • Osaka
ation		Nakamura Shaji		Nagoya
Corporation Group			Takamatsu House	Tokyo • Kanagawa
duo			Mibu Corporation	Tokyo
		Tatsumi Planning		Tokyo • Kanagawa
		Taisho Kogyo Corporation		Osaka
		Asunaro Aoki Construction		Japan(nationwide)
Asunaro Aoki	Mirai Con	struction		Japan(nationwide)
Sur	Toko Geotech			Japan(nationwide)
Asunaro Aoki	Aoki Marine			Japan(nationwide)
A O O O	Asunaro Road			Hokkaido
Δ.		M's		Metropolitan area
	Shimada Gumi			Japan(nationwide)
			TCG USA	USA
	Tal	kamatsu Construction Group	(Pure Holding Company)	

TCG Performance for 1Q FY ending March 2022 (Consolidated)

• Orders received increased by 58.8% YoY. Net sales decreased by 7.2% YoY. Orders received decreased in 1Q of the previous fiscal year due to self-restraint in sales activities at Takamatsu Corporation. This had an impact on net sales in the current 1Q.

(100 million yen)

Item	1Q FY ended March 2020	1Q FY ended March 2021		1Q	FY ending March 2022
Orders received	758	\	429	*	682
Net sales	598		661	*	613
Gross profit	74	-	78	-	83
Gross profit %	12.4%		11.9%	-	13.5%
Operating profit	13		14	~	14
Operating profit %	2.2%	*	2.1%		2.3%
Ordinary profit	13	7	13	→	14
Ordinary profit %	2.3%	\$	2.1%	-	2.4%
Profit attributable to owners of parent	4	-	6	>	8
Profit attributable to owners of parent %	0.7%	*	0.9%	1	1.4%

Orders received by segments and group (Consolidated)

◆ Takamatsu Corporation's orders received increased more than 5 times YoY. Asunaro Aoki Construction's orders received decreased by 9.1% YoY due to the loss of a large architectural project for which Asunaro Aoki Construction had expected to receive an order.

(million yen)

	By Segments	1Q FY ended March 2020	1Q FY ended March 2021	1Q FY ending March 2022
₽	Takamatsu Corporation Group	31,514	7,557	31,597
Architecture	Asunaro Aoki Construction Group	7,664	8,278	4,623
re	Total	38,724	15,496	36,256
Civil	Takamatsu Corporation Group	17	330	7
Civil engineering	Asunaro Aoki Construction Group	32,162	22,009	23,903
ring	Total	32,179	22,339	23,908
R	Takamatsu Corporation Group	4,328	5,094	8,019
Real Estate	Asunaro Aoki Construction Group	549	30	24
Ē.	Total	4,917	5,159	8,102
TCG Group Consolidation		75,822	42,995	68,268

				(IIIIIIIOII yCII)
	By Group	1Q FY ended March 2020	1Q FY ended March 2021	1Q FY ending March 2022
Takan	Takamatsu Corporation	27,260	5,096	26,534
akamatsu Corpo Group	Takamatsu Corporation Group Others	8,601	7,886	13,091 1
Corporation oup	Total	35,861	12,982	39,625
As	Asunaro Aoki Construction	19,789	13,156	11,963
unaro Aol	Mirai Construction	10,146	6,691	4,331
ki Constru	Toko Geotech	7,046	7,246	8,636
Asunaro Aoki Construction Group	Asunaro Aoki Construction Group Others	3,395	3,225	3,620 l
dn	Total	40,376	30,318	28,550
TCG Group Consolidation		75,822	42,995	68,268

%The total of individual figures and the total figures may not match due to consolidation adjustments.

Net sales by segments and group (Consolidated)

◆ Orders received decreased in 1Q of the previous fiscal year due to self-restraint in sales activities at Takamatsu Corporation. This had an impact on net sales in the current 1Q. Asunaro Aoki Construction saw little change in the number of construction projects in progress, but the small number of large construction projects in progress affected value of work done.

Vā	value of work done.						
	By Segments	1Q FY ended March 2020	1Q FY ended March 2021	1Q FY ending March 2022			
Αr	Takamatsu Corporation Group	19,514	24,793	20,580			
Architecture	Asunaro Aoki Construction Group	11,321	11,268	8,343			
	Total	30,630	35,763	28,716			
Civil engineering	Takamatsu Corporation Group	335	169	3			
	Asunaro Aoki Construction Group	23,926	25,030	24,554			
ring	Total	24,261	25,200	24,557			
R	Takamatsu Corporation Group	4,328	5,094	8,019			
Real Estate	Asunaro Aoki Construction Group	549	30	24			
œ ·	Total	4,917	5,159	8,102			
-	TCG Group Consolidation	59,810	66,123	61,377			

				(million yen)
	By Group	1Q FY ended March 2020	1Q FY ended March 2021	1Q FY ending March 2022
Takamatsu Corporation Group	Takamatsu Corporation	16,822	21,352	16,967
	Takamatsu Corporation Group Others	7,357	8,706	11,636
oration	Total	24,179	30,058	28,603
As	Asunaro Aoki Construction	23,265	23,638	18,634
unaro Aol	Mirai Construction	5,622	5,447	6,631
ki Constru	Toko Geotech	4,844	5,365	5,211
Asunaro Aoki Construction Group	Asunaro Aoki Construction Group Others	2,066	1,879	2,446
	Total	35,797	36,329 	32,922
TCG Group Consolidation		59,810	66,123	61,377

*The total of individual figures and the total figures may not match due to consolidation adjustments.

Gross profit by segments and group (Consolidated)

Takamatsu Corporation's gross profit % increased by 2.6pt, Asunaro Aoki Construction's gross profit % increased by 1.3pt. However, gross profit decreased for both companies as net sales decreased YoY.

(million yen)

	By Segments	1Q FY ended March 2020	1Q FY ended March 2021	1Q FY ending March 2022
A	Takamatsu Corporation Group	3,518	4,186	3,735
Architecture	Asunaro Aoki Construction Group	764	586	582
re	Total	4,277	4,746	4,337
Civil	Takamatsu Corporation Group	29	43	0
Civil engineering	Asunaro Aoki Construction Group	2,396	2,399	2,759
ring	Total	2,426	2,443	2,760
R	Takamatsu Corporation Group	651	670	1,175
Real Estate	Asunaro Aoki Construction Group	44	∆3	△4
ite	Total	722	690	1,203
	TCG Group Consolidation	7,426	7,881	8,301

				(ITIIIIIOIT YEIT)
	By Group	1Q FY ended March 2020	1Q FY ended March 2021	1Q FY ending March 2022
Takan	Takamatsu Corporation	2,909	3,622	3,323
akamatsu Corporation Group	Takamatsu Corporation Group Others	1,290	1,278	1,588
oration	Total	4,199	4,900	4,911
Ası	Asunaro Aoki Construction	1,884	1,569	1,476
unaro Aol	Mirai Construction	219	384	612
ki Constru	Toko Geotech	705	791	884
Asunaro Aoki Construction Group	Asunaro Aoki Construction Group Others	398	238	364
dno	Total	3,206	2,982	3,336
TCG Group Consolidation		7,426	7,881	8,301

 $\fint \fi$ The total of individual figures and the total figures may not match due to consolidation adjustments.

Operating profit by segments and group (Consolidated)

Takamatsu Corporation's operating profit decreased. Mirai Construction turned from an operating deficit to an operating surplus.

Toko Geotech's operating profit increased. Compared to the previous two fiscal years, Asunaro Aoki Construction's operating profit decreased significantly, due in part to a 150 million yen increase in SG&A expenses alone in the architecture segment. (million yen

	By Segments	1Q FY ended March 2020	1Q FY ended March 2021	1Q FY ending March 2022
Α	Takamatsu Corporation Group	573	804	135
Architecture	Asunaro Aoki Construction Group	364	119	50
re	Total	937	923	185
Civi	Takamatsu Corporation Group	29	43	0
Civil engineering	Asunaro Aoki Construction Group	1,142	1,128	1,467
ring	Total	1,171	1,171	1,467
R	Takamatsu Corporation Group	285	260	711
Real Estate	Asunaro Aoki Construction Group	25	△17	△8
ite	Total	310	243	703
TCG Group Consolidation		1,322	1,407	1,437

OC	(million yer						
	By Group	1Q FY ended March 2020	1Q FY ended March 2021	1Q FY ending March 2022			
	Takamatsu Corporation	437	954	559			
akamatsu Corporation Group	Takamatsu Corporation Group Others	382	133	235			
	Total	819	1,087	794			
Ası	Asunaro Aoki Construction	604	193	65			
unaro Aol	Mirai Construction	△231	△48	150			
ki Constru	Toko Geotech	312	381	466			
Asunaro Aoki Construction Group	Asunaro Aoki Construction Group Others	190	52	188			
dnc	Total	875	578	869			
TCG Group Consolidation		1,322	1,407	1,437			

 \frak{X} The total of individual figures and the total figures may not match due to consolidation adjustments.

Analysis of Changes in Operating Profit by Gross Profit and SG & A Expenses

◆ Takamatsu Corporation group compensated for the decrease in gross profit due to the decline in net sales at Takamatsu Corporation by increasing gross profit at group companies, but SG&A expenses increased due to higher labor costs at Takamatsu Corporation and group companies.

◆ Asunaro Aoki Construction also suffered a decrease in gross profit due to a decrease in net sales. Increase in gross profit at Group companies including Mirai Construction, Toko Geotech, contributed to the increase in operating profit, as there was no significant change in SG&A expenses at Asunaro Aoki Construction and Group companies.

Analysis of Changes in Operating Profit



Earnings Forecast & Dividend Forecast for FY ending March 2022

Earnings Forecast for FY ending March 2022

◆ Although the epidemic of COVID-19, Annual plan for FY ending March 2022 is expected to exceed the actual results for FY ended March 2021, although it will not reach the target of the mid-term management plan.

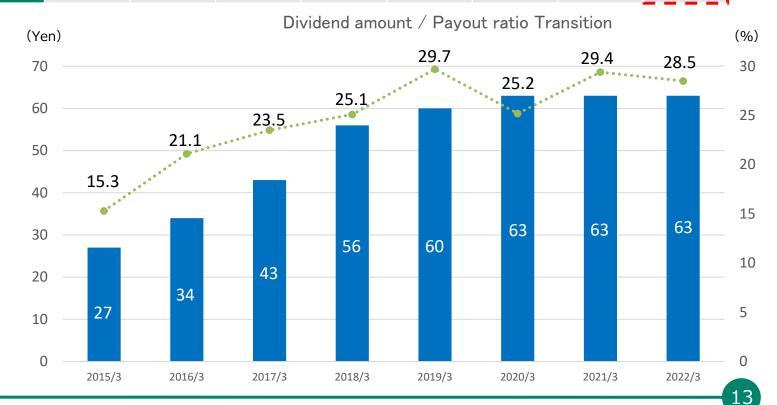


^{*} In the above, the planned figures for FY ended March 2020 are the targets of the Mid-term plan, and the planned figures for FY ended March 2021 are the targets of the Annual plan.

Dividend Forecast for FY ending March (Dividend amount / Payout ratio)

- we plan to pay a dividend of 63 yen per share.
- ◆ We plan to continue to pay stable dividends in the future.

	2015/3 Actual	2016/3 Actual	2017/3 Actual	2018/3 Actual	2019/3 Actual	2020/3 Actual	2021/3 Actual	2022/3 Plan
Dividend amount (Yen)	27	34	43	56	60	63	63	63
Payout ratio(%)	15.3	21.1	23.5	25.1	29.7	25.2	29.4	28.5



Indicators

Takamatsu Corporation: Orders by condominiums and non-condominiums

- ◆ In the last three years, the ratio of condominiums in Tokyo has been on the rise. We believe that there is still room for expansion in the rental condominium construction business in Tokyo, and the condominium ratio is expected to remain high in the future.
- ◆ Osaka in the current 1Q, although the ratio of condominiums was higher than usual, the ratio of non-condominiums is still higher than the ratio of condominiums, and this trend is expected to continue.

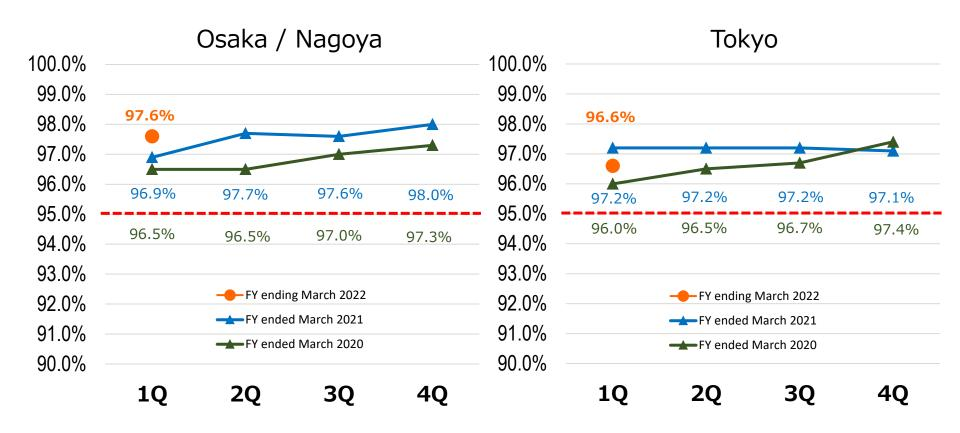
Orders received by condominiums and non-condominiums

(million yen)

	Osaka						Tokyo					
	FY Mar.2020 1Q	%	FY Mar.2021 1Q	%	FY Mar.2022 1Q	%	FY Mar.2020 1Q	%	FY Mar.2021 1Q	%	FY Mar.2022 1Q	%
condo	2,808	19.6%	177	5.5%	4,562	45.9%	8,368	64.8%	1,289	68.5%	12,386	74.6%
non- condo	11,543	80.4%	3,038	94.5%	5,379	54.1%	4,541	35.2%	592	31.5%	4,209	25.4%
Total	14,351	100%	3,215	100%	9,941	100%	12,909	100%	1,881	100%	16,595	100%

Occupancy Rate of Properties Constructed by Takamatsu Corporation at Takamatsu Estate

◆ Occupancy rates of 95% or higher have been maintained for 1Q FY ending March 2022 in both Tokyo and Osaka.



Definitions

[&]quot;Osaka/Nagoya": Osaka, Kyoto, Hyogo, and Nagoya "Tokyo": Tokyo, Kanagawa, Saitama, and Chiba

[&]quot;Occupancy rate": Number of properties constructed by Takamatsu Corporation managed by Takamatsu Estate (Osaka/Tokyo) that are occupied at the end of each quarter

total number of properties constructed by Takamatsu Corporation managed by Takamatsu Estate (Osaka/Tokyo) at the end of each quarter

Topics

Topics

◆ Wooden detached housing business (Takamatsu House)

In order to expand business, the Johoku Sales Office (in Ikebukuro) was newly established in June 2021.

A preparation room for expansion into Saitama Prefecture was opened in the Johol Sales Office.

On August 1, 2021, the Jonan Sales Department was expanded from 3 to 4 sales departments, and the Josai Sales Department was expanded from 1 to 2 sales departments. While focusing on the Jonan, Josai, and Yokohama areas, we will also expand into the Johoku area.

◆ Overseas Business (TCG USA)

TCG USA had renovated a 100-year-old 4-story townhouse located 2 blocks from the UN headquarters in NY, which TCG USA owns.

Renovation work began in January 2020 and was completed in June 2021.

This is the first property TCG USA has constructed.









before



Newly built houses located in Meguro Honcho 2-chome. Within 15 minutes walk from Gakugeidaigaku station. The two houses, front and back, will be sold out immediately upon completion in July 2021.



After

TCG Takamatsu Construction Group

Disclaimer: All financial information has been prepared in accordance with generally accepted accounting principles in Japan. This document is a partial English translation of the Japanese Financial Statements which were filed with Stock Exchanges in Japan on August 5, 2021. The Company provides this translation for your reference and convenience only without any warranty as to its accuracy. In case of any discrepancy between the translation and the Japanese original, the latter shall prevail. Additionally, these materials were created with the intention of providing reference information to be used by investors for their investment decisions, and do not constitute any sort of effort to solicit the purchase or sale of Takamatsu Construction Group stock.